
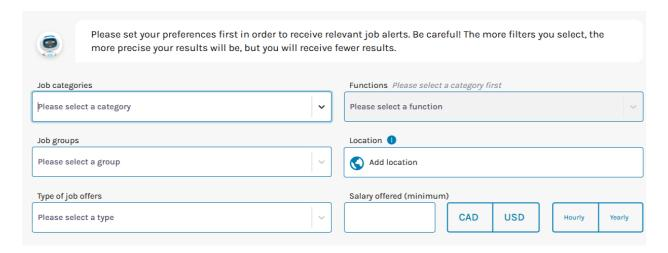


HOW TO SIGN UP FOR JOB ALERTS AND NEWSLETTERS AS AN **INTERNAL** CANDIDATE

• After navigating to the Government of PEI career page, select "Job Alert".



- From this page you'll be redirected to the job alert and newsletter set up page.
- Select any relevant information in the Job Categories, Functions, Job Groups, Locations, Job Offers, or Salary requirements from the drop-down menu.



• Next, select between newsletters, individual job alerts, or both. When selecting newsletters, you can specify the frequency from daily, weekly, bimonthly, or monthly.



Note: Daily notifications are sent at 8am EST. If weekly is selected, they will be delivered on Monday, if monthly is selected, they will be delivered on the 1st, and if bimonthly is selected, they will be delivered on the 1st and the 16th.

- For internal candidates, please select "receive newsletter and/or job alerts for internal postings".
- By default, the communication method will be set to "by email".



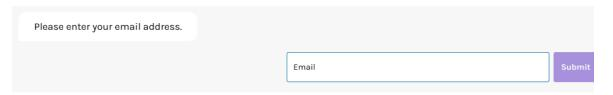
- Click "Continue"
- You will then be prompted to read and accept the "Candidate's Declaration".

Please first confirm that you agree to make the following declaration by checking the "I accept" box that follows the "Candidate's Declaration":

"CANDIDATE'S DECLARATION: By providing my email address and filling out the registration criteria in Workland's database as a candidate for a position submitted or to be submitted to Workland by a third-party employer, a candidate seeker (the "Candidate Seeker"), I am aware and agree that my personal data related to my application (my "Personal Data") will be accessible to Workland and the Candidate Seeker's staff who need access to it in the process of analyzing and evaluating the recruitment needs of the Candidate Seeker. I am also aware and agree that my Personal Data will then be kept, stored, and archived in Workland's and the Candidate Seeker's database in accordance with their standards and rules for retaining personal information.

I also acknowledge that I have read Workland's terms and conditions and privacy statement."

- · Click "I Accept".
- Please enter your email address and select "Submit".



Note: For internal employees, please ensure you are using your gov.pe.ca to classify as an internal employee.

• You will then be prompted to enter a verification code, sent to the email address submitted above.





- After entering in the code, click "Submit".
- If you have not received a code, check your spam/junk folder first, if not there is an option to select "Haven't received a code?" then "resend me a verification code".
- Enter in your Employee ID and Date of Birth.



- After your information has been validated by the system, you will receive a notice that you can now submit your preferences.
- Select "Submit".

